

The Corporation of the City of Barrie 70 Collier Street, 8th Floor, Barrie, ON L4M 4T5

MONTHLY BUILDING REPORT APRIL 2024

Permits Issued: 155 Construction Starts: 41 \*Occupancies Issued: 148

## **PERMITS APPLIED FOR**

#### **All Permits**

Type	<u># of Permits</u>	Construction Value (\$)	<u>Total Area (m2)</u>
Residential	132	29,307,877.22	16,718.73
Institutional	5	2,697,859.00	1,337.74
Industrial	2	58,000.00	76.39
Commercial	18	3,312,995.00	6,870.47
All Other	13	117,693.00	1,972.10
<u>Total</u>	<u>170</u>	35,494,424.22	26,975.43

#### **New Buildings**

<u>Type</u> <b>Residential</b>	<u># of Permits</u> 62	<u>Construction Value (\$)</u> 26,780,317.22	<u>Total Area (m2)</u> <b>12,568.66</b>
Institutional	0	0.00	0.00
Industrial	0	0.00	0.00
Commercial	1	5,000.00	44.59
All Other	11	106,693.00	1,960.65
<u>Total</u>	<u>74</u>	26,892,010.22	14,573.90

#### **Additions / Alterations**

Туре	# of Permits	Construction Value (\$)	Total Area (m2)
Residential	68	2,497,560.00	3,650.07
Institutional	5	2,697,859.00	1,337.74
Industrial	2	58,000.00	76.39
Commercial	17	3,307,995.00	6,825.88
All Other	2	11,000.00	11.45
<u>Total</u>	94	<u>8,572,414.00</u>	<u>11,901.53</u>

\* Includes Residential and Non-Residential Occupancies



The Corporation of the City of Barrie 70 Collier Street, 8th Floor, Barrie, ON L4M 4T5

MONTHLY BUILDING REPORT APRIL 2024

## **PERMITS ISSUED**

#### **All Permits**

<u>Type</u> <b>Residential</b>	<u># of Permits</u> 117	<u>Construction Value (\$)</u> 16,084,576.01	<u>Total Area (m2)</u> 9,748.20
Institutional	6	22,420,000.00	3,299.56
Industrial	4	3,000,000.00	9,098.36
Commercial	17	4,395,032.00	4,875.04
All Other	11	158,240.00	273.21
<u>Total</u>	<u>155</u>	46,057,848.01	27,294.37

#### **New Buildings**

<u>Type</u> <b>Residential</b>	<u># of Permits</u> <b>33</b>	<u>Construction Value (\$)</u> 12,322,164.01	<u>Total Area (m2)</u> <b>5,953.70</b>
Institutional	3	21,500,000.00	2,607.78
Industrial	2	2,050,000.00	1,675.46
Commercial	3	2,818,000.00	1,593.05
All Other	7	111,240.00	180.91
<u>Total</u>	<u>48</u>	38,801,404.01	12,010.90

#### **Additions / Alterations**

<u>Type</u> <b>Residential</b>	<u># of Permits</u> <b>81</b>	<u>Construction Value (\$)</u> <b>3,709,412.00</b>	<u>Total Area (m2)</u> <b>3,674.90</b>	
Institutional	3	920,000.00	691.78	
Industrial	2	950,000.00	7,422.90	
Commercial	13	1,492,032.00	2,971.99	
All Other	4	47,000.00	92.30	
Total	<u>103</u>	<u>7,118,444.00</u>	<u>14,853.87</u>	



The Corporation of the City of Barrie 70 Collier Street, 8th Floor, Barrie, ON L4M 4T5

## MONTHLY BUILDING REPORT APRIL 2024

## **RESIDENTIAL PERMIT SUMMARY FOR APRIL**

#### **Permits Applied For**

<u>Type</u>	# of Permits	Construction Value (\$)	<u>Total Area (m2)</u>	<u># of Units</u>
Second Suites	27	1,537,988.00	2,394.98	27
Ground-Related	88	27,498,440.22	13,864.41	50
Mid-Rise	0	0.00	0.00	0
High-Rise	1	0.00	0.00	0
Other	16	271,449.00	459.34	0
<u>Total</u>	<u>132</u>	29,307,877.22	<u>16,718.73</u>	<u>77</u>

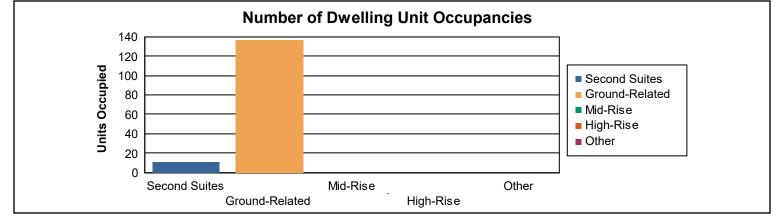
#### **Permits Issued**

Type	<u># of Permits</u>	Construction Value (\$)	<u>Total Area (m2)</u>	<u># of Units</u>	
Second Suites	24	2,778,808.00	2,221.28	24	
Ground-Related	81	12,908,052.11	7,160.03	22	
Mid-Rise	0	0.00	0.00	0	
High-Rise	1	27,000.00	0.50	0	
Other	11	370,715.90	366.39	0	
<u>Total</u>	<u>117</u>	16,084,576.01	9,748.20	<u>46</u>	

#### **Number of Dwelling Unit Occupancies**

Type	# of Permits	Occupancies Granted
Second Suites	11	· 11
Ground-Related	137	137
Mid-Rise	0	0
High-Rise	0	0
Other	0	0
<u>Total</u>	148	148

Definitions: Ground-Related: 1-4 storeys Mid-Rise: 5-8 storeys High-Rise: 9 storeys or greater Note: Second Suites includes second suites within existing dwellings and standalone secondary dwelling suites





The Corporation of the City of Barrie 70 Collier Street, 8th Floor, Barrie, ON L4M 4T5

MONTHLY BUILDING REPORT APRIL 2024

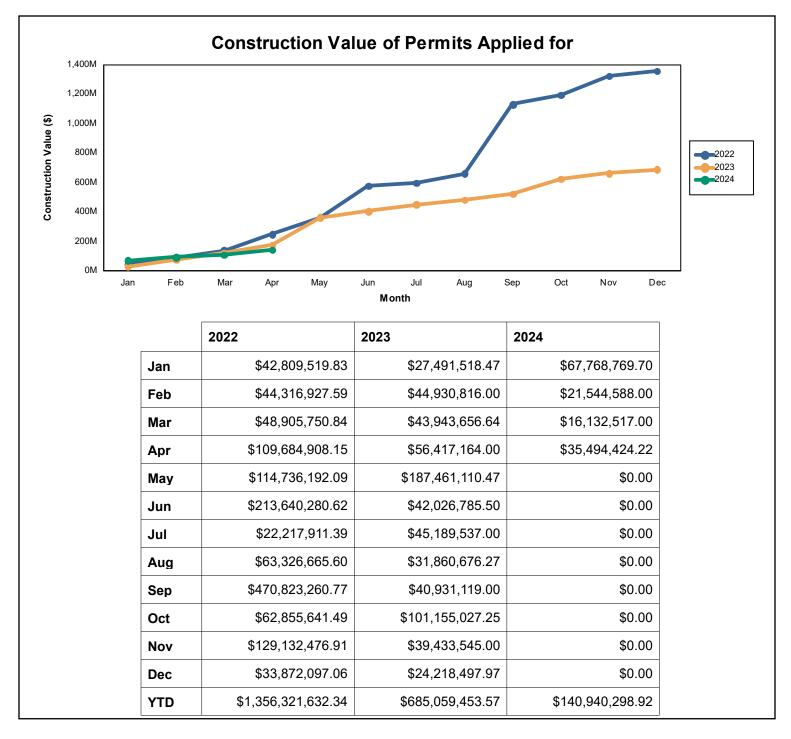
MAJOR PROJECT* PERMITS ISSUED FOR APRIL 2024				
Address	Work Type	Area (m.sq)	<b>Construction</b>	
20 ESSA RD, BARRIE, ON	New Institutional General (New Construction)	1906.88	\$18,400,000.00	
500 VETERAN'S DR, BARRIE, OI	Alteration/Repair Industrial General (Alterations and improvements)	6977.10	\$650,000.00	
*Major Projects are defined as: Major New ICI > 1,858 m2 (20,000 ft 2) Major New Tenant > 929 m2 (10,000 ft 2) Major New Residential > 20 units				



The Corporation of the City of Barrie 70 Collier Street, 8th Floor, Barrie, ON L4M 4T5

## MONTHLY BUILDING REPORT APRIL 2024

## YEAR TO DATE AS OF APRIL 2024

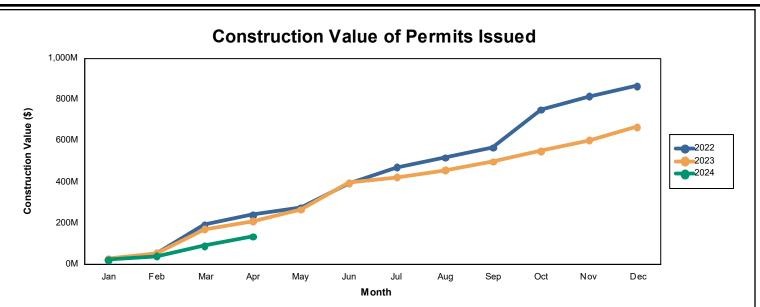


# Barrie

# **BUILDING DEPARTMENT**

The Corporation of the City of Barrie 70 Collier Street, 8th Floor, Barrie, ON L4M 4T5

**MONTHLY BUILDING REPORT APRIL 2024** 

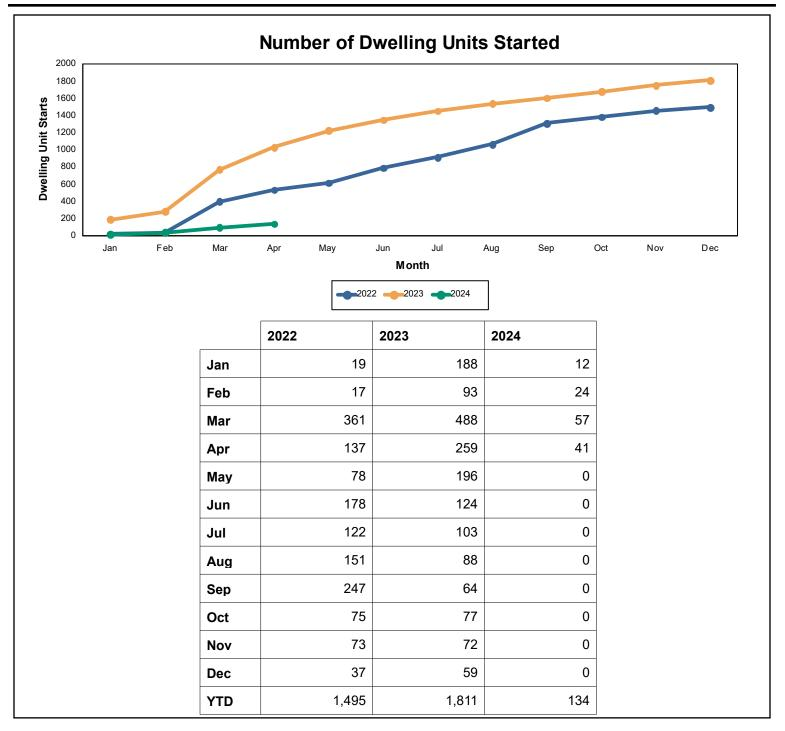


	2022	2023	2024
Jan	\$22,629,342.57	\$26,298,527.16	\$21,623,037.97
Feb	\$31,484,981.87	\$27,033,061.54	\$16,855,284.90
Mar	\$138,481,026.52	\$116,042,891.25	\$50,325,010.94
Apr	\$45,991,187.16	\$39,446,249.66	\$46,057,848.01
Мау	\$36,776,977.98	\$55,501,227.72	\$0.00
Jun	\$117,192,464.68	\$130,593,705.70	\$0.00
Jul	\$77,700,436.88	\$27,719,512.50	\$0.00
Aug	\$47,093,960.45	\$34,096,342.94	\$0.00
Sep	\$48,023,030.95	\$40,851,886.00	\$0.00
Oct	\$184,289,090.35	\$52,292,179.00	\$0.00
Nov	\$65,571,120.18	\$51,723,444.25	\$0.00
Dec	\$49,966,263.50	\$65,311,015.53	\$0.00
YTD	\$865,199,883.09	\$666,910,043.25	\$134,861,181.82



The Corporation of the City of Barrie 70 Collier Street, 8th Floor, Barrie, ON L4M 4T5

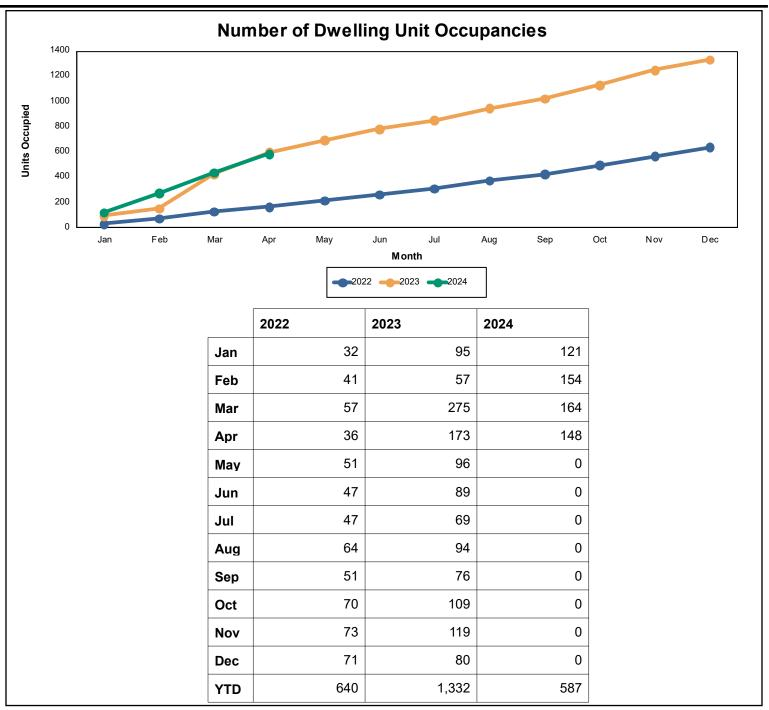
**MONTHLY BUILDING REPORT APRIL 2024** 





The Corporation of the City of Barrie 70 Collier Street, 8th Floor, Barrie, ON L4M 4T5

**MONTHLY BUILDING REPORT APRIL 2024** 



Disclaimer: The City of Barrie endeavours to ensure information is accurate and updated but will not be held liable for inaccuracies in the information presented. All information is provided 'as is' with no guarantee of completeness, timeliness, or of the results obtained from the use of this information.